Product Codes: C303

File Ref. UNCONTROLLED COPY

TOLERANCE BOX	
RANGE	TOLERANCE
0 LESS THAN 400	-0 +2.0
400 LESS THAN 800	-0 +4.0
MORN THAN 800	-0 +6.0

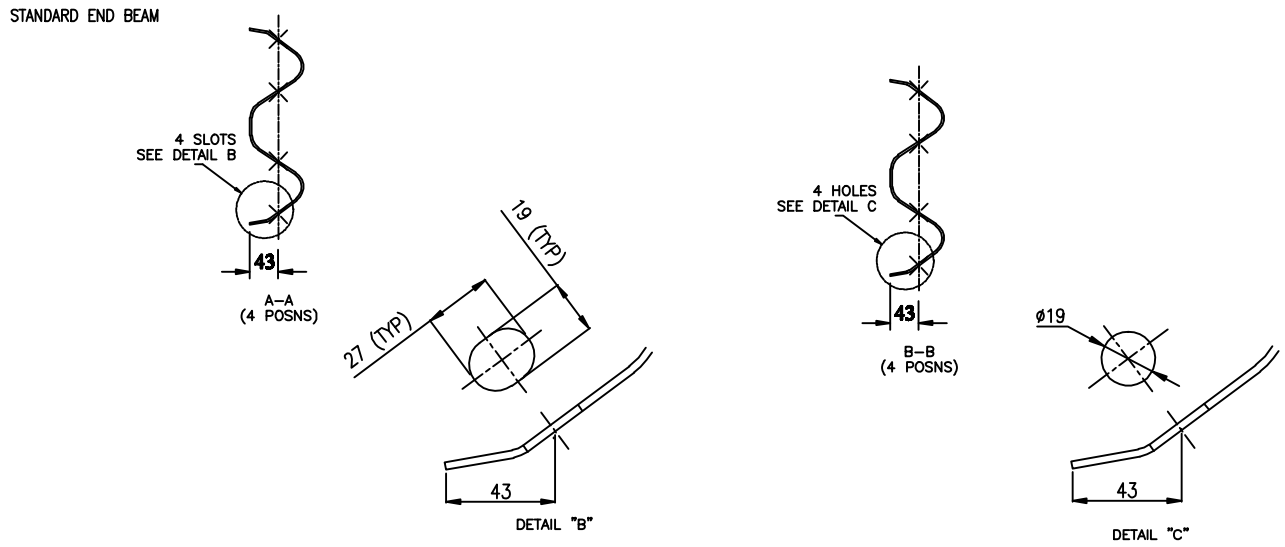

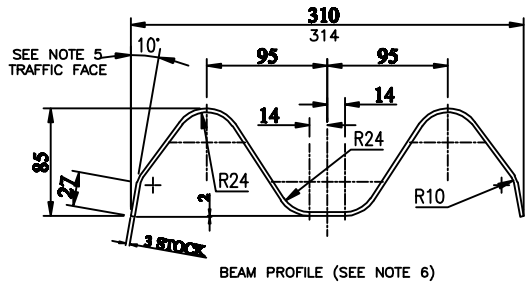

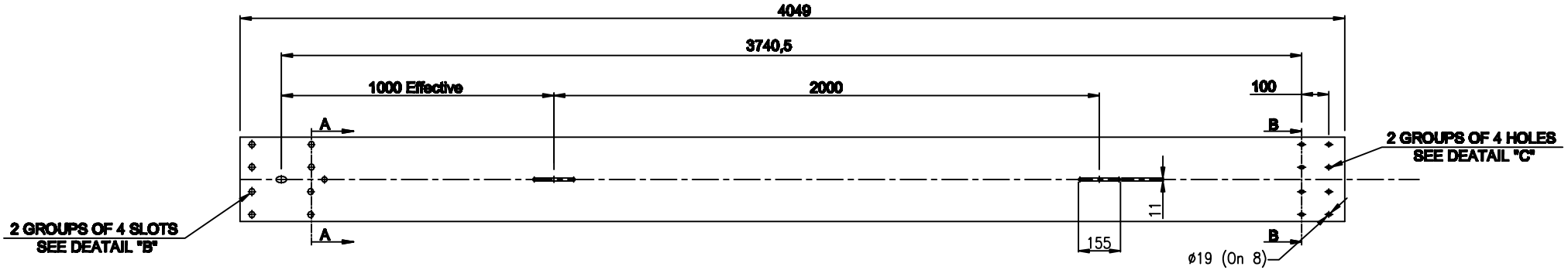

NOTES:
1. DIMENSIONS ARE IN MILLIMETRES
2. TOLERANCES AS DETAILED IN TOLERANCE BOX, UNLESS OTHERWISE STATED.
3. REMOVE ALL BURS AND SHARP EDGES
4. DURABLY MARK MANUFACTURE'S IDENTIFICATION AND DATE (DAY MONTH & YEAR e.g.21 08 2006).
5. TRAFFIC FACE OF BEAM TO BE STRAIGHT WITHIN THE TOLERANCE SHOWN
6. THE SECTION OF THE BEAM PROFILE BETWEEN RADII SHALL NOT DEVIATE FROM A STRAIGHT LINE BY MORE THAN ±1.

STAMP DETAIL

VETEX C303 21 08 2006

Rev No	Revision Notes	Rev. Date	By
7	Drawing redrawn and renumbered	[illegible]	R.P

Corus Distribution & Building Systems

CORUS CEP, LLANWERN WORKS
NEWPORT, S. WALES, UK, NP19 4QZ

Sales tel: +44 (0) 1633 290011 Fax: +44 (0) 1633 464508
Technical tel: +44 (0) 1633 752100 Fax: +44 (0) 1633 464508
© Corus email: saferoads@corusgroup.com

Notes:

MATERIAL:

GAUGE:

GALVANISED

MODEL - C303

DESCRIPTION	END BEAM				
CUSTOMER					
PRODUCT	VETEX			DRG. No.	SH. / REV.
DATE	28/09/06			VC55C	1 / 7
DRAWN	RP	CHECKED	HLC		
SCALE	NTS				